

Enantioselective Functionalization of Indoles and Pyrroles via an in Situ-Formed Spiro Intermediate

Chun-Xiang Zhuo, Qing-Feng Wu, Qiang Zhao, Qing-Long Xu, and Shu-Li You*

State Key Laboratory of Organometallic Chemistry, Shanghai Institute of Organic Chemistry, Chinese Academy of Sciences, 345 Lingling Lu, Shanghai 200032, China

Supporting Information

ABSTRACT: Herein we report a highly enantioselective synthesis of polycyclic indoles and pyrroles with up to 99% ee by an iridium catalyst system consisting of a commercially available iridium precursor and a readily accessible ligand. Investigation of the reaction mechanism led to the discovery of an unprecedented dearomatized spiro intermediate and its in situ migration phenomenon. The new reaction mode features switching of the substituent from the indole C-3 position to the C-2 position (from the C-2 position to the C-3 position in the case of pyrrole) without loss of the enantiomeric purity, providing a novel concept in designing the asymmetric construction of enantiopure polycyclic indoles and pyrroles.

Indoles and pyrroles are among the most widely distributed heterocyclic compounds in nature, and many enantiopure natural and synthetic derivatives thereof, including tryptophan, an essential amino acid, display interesting biological activities.¹ Representative examples, such as yohimbine, tadalafil (Cialis), and styloguanidine, all have polycyclic indole or pyrrole structures (Figure 1).^{2,3} Consequently, the synthesis of enantiomerically pure polycyclic indoles and pyrroles is in great demand in both organic and medicinal chemistry.

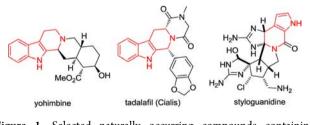
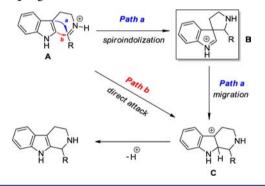


Figure 1. Selected naturally occurring compounds containing polycyclic indole or pyrrole units.

The Pictet–Spengler reaction has been recognized as one of the most direct and efficient methods for constructing tetrahydrocarboline frameworks.⁴ The catalytic enantioselective Pictet–Spengler reaction has witnessed significant progress during the past decade.⁵ In addition, asymmetric intramolecular alkylation of indoles and pyrroles provides another straightforward route to polycyclic indole and pyrrole structures.⁶ In this regard, transition-metal-catalyzed allylic alkylation reactions have proved to be quite successful.^{7,8} For the intramolecular alkylation of 3-indolyl substrates, in some cases spiroindolenine compounds were proposed as the intermediates, and the alkylation at the C-2 position was attributed to alkylation at the C-3 position followed by migration (Scheme 1, path a).⁹

Scheme 1. Two Alternative Reaction Pathways for the Pictet-Spengler Reaction



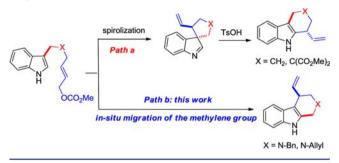
Evidence for the existence of the spiro intermediate was also documented in the literature.¹⁰ However, whether the asymmetric Pictet–Spengler reactions of indole substrates proceed through dearomatized spiroindolenine intermediates (**B** in Scheme 1) remains a controversial topic.¹¹ In addition, in asymmetric intramolecular alkylation reactions of indoles, spiroindolenine formation has received little attention. The fact that the spiro intermediate was overlooked could cause misunderstanding of the reaction mechanism and even the incorrect assignment of the alkylation products.¹²

As part of our continuous efforts to study transition-metalcatalyzed allylic alkylation reactions, we found that both indoles and pyrroles undergo allylic dearomatization reactions in an intramolecular fashion, providing various heterocycles bearing a quaternary carbon center.^{13,14} Interestingly, the isolated fivemembered spiroindolenine products could further proceed with allyl group migration in a highly stereoselective manner under acid catalysis (Scheme 2, path a).^{13d} The allyl group was speculated to have higher migratory aptitude than the methylene group. With this information in hand, we envisaged that by enhancing the migratory aptitude of the methylene portion, an alternative migration pathway might be observed, even in a tandem dearomatization/migration sequence (Scheme 2, path b). Herein we report an unprecedented

 Received:
 April 9, 2013

 Published:
 May 14, 2013

Scheme 2. Indole Dearomatization and Controllable Migration

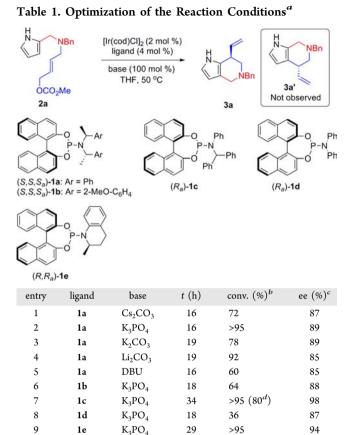


Friedel-Crafts-type allylic alkylation reaction in which alkylation of an indole at the C-3 position to afford a spiroindolenine is followed by migration of methanamine group to the indole C-2 position (in a pyrrole system, the methanamine migration is from C-2 to C-3). The process features well-preserved enantiomeric purity during the migration process and provides a general strategy for the construction of enantiopure polycyclic indoles and pyrroles.

Our studies began with a serendipitous discovery during our attempts at Ir-catalyzed intramolecular allylic Friedel-Crafts alkylation reactions of 2-pyrrolyl allylic carbonate 2a.^{15,16} In the presence of 2 mol % [Ir(cod)Cl]₂ (cod = 1,5-cyclooctadiene), 4 mol % ligand 1a, and 1.0 equiv of Cs_2CO_3 , the reaction of 2a in tetrahydrofuran (THF) for 16 h did not lead to the directly alkylated product 3a'. Instead, product 3a, featuring the migration of the original substituent from the C-2 position to the C-3 position, was obtained in 72% conversion with 87% ee (Table 1, entry 1). Encouraged by these results, we carried out further optimization of the reaction conditions. Various bases such as K₃PO₄, K₂CO₃, Li₂CO₃ and 1,8-diazabicyclo[5.4.0]undec-7-ene (DBU) were screened (entries 2-5), and K₃PO₄ was found to be the optimal base for the process. Catalysts generated from ligands 1b and 1d enabled the dearomatization/migration reaction of 2a with good ee but in only moderate conversions (entries 6 and 8). Interestingly, ligands 1c and 1e developed by our group¹⁷ formed efficient catalysts with $[Ir(cod)Cl]_2$ to provide product 3a in good yields with excellent enantioselectivity (98 and 94% ee, respectively; entries 7 and 9). After the optimization study, the best conditions were obtained as the following: 2a in THF (0.1 M) with 2 mol % $[Ir(cod)Cl]_2$, 4 mol % 1c, and 1.0 equiv of K_3PO_4 at 50 °C. Under these reaction conditions, product 3a was obtained in 80% yield with 98% ee (entry 7).

With the above optimized reaction conditions in hand, we explored various 2-pyrrolyl allylic carbonates to examine the generality of the process. The results are summarized in Table 2. Reactions of allylic carbonates containing different protecting groups (Bn, allyl) on the amine moiety in the tether both gave the corresponding products in good yields (57-80%) with excellent enantioselectivity (98% ee) (entries 1 and 2). Substrate 2c bearing a phenyl group on the pyrrole core (R^2) reacted smoothly, affording the desired product 3c in 91% yield with 99% ee (entry 3). Next, the electronic effect of substituents on the pyrrole core was probed. Substrates bearing either electron-donating [4-MeO, 3,4-(MeO)₂; entries 4 and 5] or electron-withdrawing groups (4-F, 4-Cl, 4-Br; entries 6-8) on the 5-phenyl moiety on the pyrrole core (R^2) all reacted to form the corresponding products in good to excellent yields (75-95%) and enantioselectivity (96-99% ee). Notably, the

Communication



^{*a*}Reaction conditions: 2 mol % [Ir(cod)Cl]₂, 4 mol % ligand, 0.1 mmol of **2a**, and 0.1 mmol of base in THF (1.0 mL) at 50 °C. ^{*b*}Determined by ¹H NMR analysis of the crude reaction mixtures. ^{*c*}Determined by HPLC analysis. ^{*d*}Isolated yield.

reaction occurred smoothly for substrates 2i and 2j bearing alkyl groups on the pyrrole core (61-89% yields, 96-97% ee; entries 9 and 10). Interestingly, when 3-pyrrolyl allylic carbonate 2k was utilized (entry 11), the reaction smoothly afforded product 3a (the same product as obtained when 2awas used as the substrate) in excellent yield (86%) and enantioselectivity (97% ee). The structure and stereochemistry of the products were confirmed unambiguously by X-ray crystallographic analysis of a crystal of enantiopure 3h. The absolute configuration was determined to be S.

Next, we examined the generality of this asymmetric dearomatization/migration process with 3-indolyl allylic carbonates. After a systematic study of the reaction conditions, the optimized conditions were found to be the following: 2 mol % [Ir(cod)Cl]₂, 4 mol % 1c, 0.2 mmol of 4a, and 0.4 mmol of K₃PO₄ in refluxing THF (see the Supporting Information for details). Under these conditions, the substrate scope of the asymmetric allylic dearomatization/migration reaction was then investigated, and the results are summarized in Table 3. Reactions of 3-indolyl allylic carbonates with various protecting groups (Bn, allyl) on nitrogen atom in the tether both gave the corresponding products in good yields (63-80%) with high levels of enantiocontrol (88-96% ee) (entries 1 and 2). Meanwhile, substrates bearing either electron-withdrawing (5-F, 5-Cl, 5-Br, 6-Cl; entries 3-6) or electron-donating groups (5-Me, 5-MeO, 6-MeO; entries 7-9) on the indole core all afforded the corresponding products in good to excellent yields (72-93%) and enantioselectivity (94-96% ee). The structure

I	$\begin{array}{c} R^2 - 1 \\ 4 \\ 4 \\ \end{array} \begin{array}{c} 2 \\ K_3 PO_4 (1) \\ \end{array}$	2 (2 mol %) mol %) 00 mol %) 50 °C	$R^2 \xrightarrow{1}_{4} 3$) NR'
entry	2 , R ¹ , R ²	<i>t</i> (h)	3 , yield (%) ^b	$ee(\%)^c$
1	2a , Bn, H	34	3a , 80	98
2	2b , allyl, 4-Me- C_6H_4	58	3b , 57	98
3	2c , Bn, Ph	34	3c , 91	99
4 ^{<i>d</i>}	$\mathbf{2d}, Bn, 4\text{-}MeO-C_6H_4$	34	3d , 95	96
5	2e , Bn, 3,4-(MeO) ₂ - C ₆ H ₃	34	3e , 89	98
6	2f , Bn, 4 -F-C ₆ H ₄	33	3f , 88	99
7	2g , Bn, 4-Cl-C ₆ H ₄	33	3g , 88	99
8	2h, Bn, 4-Br-C ₆ H ₄	48	3h , 75	98
9	2i , Bn, Et	33	3i , 89	97
10	NBn	48	3j , 61	96
11	2j, ^{OCO2Me}	33	3a , 86	97

^{*a*}Reaction conditions: 2 mol % [Ir(cod)Cl]₂, 4 mol % 1c, 0.2 mmol of 2, and 0.2 mmol of K₃PO₄ in THF (2.0 mL) at 50 °C. ^{*b*}Isolated yields of 3. ^{*c*}Determined by HPLC analysis. ^{*d*}3.5 mol % [Ir(cod)Cl]₂, 7 mol % 1c, and 2 equiv of K₃PO₄ were used.

Table 3. Reaction Scope: 3-Indolyl Substrates^a

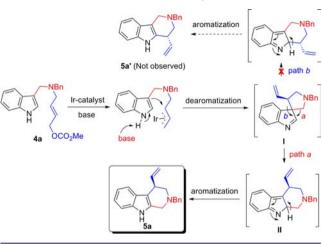
5 4 R ⁴ 6 7	N 2 H 1 K ₃ PO ₄ (Cl] ₂ (2 mol %) 4 mol %) (200 mol %) eflux, 48 h	LNR ³
entry	4 , R ³ , R ⁴	5, yield (%) ^b	ee (%) ^c
1	4a , Bn, H	5 a, 80	96
2	4b , allyl, H	5b , 63	88
3	4c, Bn, 5-F	5 c, 88	96
4	4d, Bn, 5-Cl	5d , 80	94
5	4e, Bn, 5-Br	5e , 74	94
6	4f, Bn, 6-Cl	5f , 93	95
7	4g, Bn, 5-Me	5 g, 75	96
8	4h, Bn, 5-MeO	5h , 80	94
9	4i, Bn, 6-MeO	5 i, 72	95

^{*a*}Reaction conditions: 2 mol % $[Ir(cod)Cl]_2$, 4 mol % 1c, 0.2 mmol of 4, and 0.4 mmol of K_3PO_4 in refluxing THF (2.0 mL). ^{*b*}Isolated yields of 5. ^{*c*}Determined by HPLC analysis.

and stereochemistry of the products were determined by X-ray crystallographic analysis of a crystal of enantiopure **5e**. The absolute configuration was determined to be R.

On the basis of the obtained experimental results, we propose a plausible reaction pathway using indole-derived substrate 4a as an example (Scheme 3). First, with the

Scheme 3. Plausible Reaction Pathway



preformed iridium(I) catalyst, oxidative addition of 4a generates an Ir(III) $-\pi$ -allyl complex. The Ir(III) $-\pi$ -allyl moiety undergoes nucleophilic attack by the indole C-3 with the assistance of a base, leading to the formation of dearomatized spiroindolenine intermediate I, which is converted to intermediate II in situ; the latter yields the corresponding product 5a after aromatization. The proposed intermediate I is highly reactive and difficult to isolate. By means of in situ IR spectroscopy, the formation of I could be observed (see the Supporting Information for details).

In summary, we have developed a highly efficient synthesis of enantioenriched polycyclic indoles and pyrroles (up to 99% ee) through an Ir-catalyzed intramolecular asymmetric allylic alkylation reaction. Studies of the reaction mechanism led to the discovery of an unprecedented dearomatized spiro intermediate and an in situ migration pathway. The switch of the substituent from the indole C-3 position to the C-2 position (or from C-2 to C-3 in the case of pyrroles) provides a novel concept for the asymmetric construction of enantiopure polycyclic indoles and pyrroles via asymmetric catalysis. Further mechanistic studies on the dearomatization/migration process, the design of new migration patterns, and applications of this methodology are currently underway in our laboratory.

ASSOCIATED CONTENT

S Supporting Information

Experimental procedures; spectral data; and single-crystal X-ray diffraction data for **3a**, **3h**, **5e**, and **5g**. This material is available free of charge via the Internet at http://pubs.acs.org.

AUTHOR INFORMATION

Corresponding Author

slyou@sioc.ac.cn

Notes

The authors declare no competing financial interest.

ACKNOWLEDGMENTS

The authors thank Prof. Marco Bandini (University of Bologna) for helpful discussions and the National Basic Research Program of China (973 Program) (2009CB825300)

and the National Natural Science Foundation of China (20923005, 21025209, and 21121062) for generous financial support.

REFERENCES

(1) Joule, J. A.; Mills, K. *Heterocyclic Chemistry*, 4th ed.; Blackwell Science: Oxford, U.K., 2000.

(2) O'Connor, S. E.; Maresh, J. J. Nat. Prod. Rep. 2006, 23, 532.

(3) Kato, T.; Shizuri, Y.; Izumida, H.; Yokoyama, A.; Endo, M. *Tetrahedron Lett.* **1995**, *36*, 2133.

(4) Pictet, A.; Spengler, T. Ber. Dtsch. Chem. Ges. 1911, 44, 2030.

(5) For a recent review, see: Stöckigt, J.; Antonchick, A. P.; Wu, F.; Waldmann, H. Angew. Chem., Int. Ed. 2011, 50, 8538.

(6) For recent reviews, see: (a) Bandini, M.; Melloni, A.; Umani-Ronchi, A. Angew. Chem., Int. Ed. 2004, 43, 550. (b) Poulsen, T. B.; Jørgensen, K. A. Chem. Rev. 2008, 108, 2903.

(7) For reviews, see: (a) Trost, B. M.; Van Vranken, D. L. Chem. Rev.
1996, 96, 396. (b) Trost, B. M.; Crawley, M. L. Chem. Rev. 2003, 103, 2921. (c) Lu, Z.; Ma, S. Angew. Chem., Int. Ed. 2008, 47, 258.

(8) For selected examples, see: (a) Bandini, M.; Melloni, A.; Piccinelli, F.; Sinisi, R.; Tommasi, S.; Umani-Ronchi, A. J. Am. Chem. Soc. 2006, 128, 1424. (b) Namba, K.; Yamamoto, H.; Sasaki, I.; Mori, K.; Imagawa, H.; Nishizawa, M. Org. Lett. 2008, 10, 1767. (c) Bandini, M.; Eichholzer, A. Angew. Chem., Int. Ed. 2009, 48, 9533. (d) Xu, Q.-L.; Dai, L.-X.; You, S.-L. Chem. Sci. 2013, 4, 97.

(9) (a) Ferrer, C.; Echavarren, A. M. Angew. Chem., Int. Ed. 2006, 45, 1105. (b) Ferrer, C.; Amijs, C. H. M.; Echavarren, A. M. Chem.—Eur. J. 2007, 13, 1358. (c) Ferrer, C.; Escribano-Cuesta, A.; Echavarren, A. M. Tetrahedron 2009, 65, 9015. (d) England, D. B.; Padwa, A. Org. Lett. 2008, 10, 3631. (e) Lu, Y.; Du, X.; Jia, X.; Liu, Y. Adv. Synth. Catal. 2009, 351, 1517. (f) Loh, C. C. J.; Raabe, G.; Enders, D. Chem.—Eur. J. 2012, 18, 13250. For examples of C-3 to C-2 functional group migration during a cyclization step, see: (g) Broggini, G.; Barbera, V.; Beccalli, E. M.; Borsini, E.; Galli, S.; Lanza, G.; Zecchi, G. Adv. Synth. Catal. 2012, 354, 159. (h) Hashmi, A. S. K.; Yang, W.; Rominger, F. Adv. Synth. Catal. 2012, 354, 1273.

(10) (a) Jackson, A. H.; Smith, P. J. Chem. Soc., Chem. Commun.
1967, 264. (b) Jackson, A. H.; Smith, P. Tetrahedron 1968, 24, 403.
(c) Jackson, A. H.; Smith, P. Tetrahedron 1968, 24, 2227.

(11) Maresh, J. J.; Giddings, L.-A.; Friedrich, A.; Loris, E. A.; Panjikar, S.; Trout, B. L.; Stöckigt, J.; Peters, B.; O'Connor, S. E. J. Am. Chem. Soc. 2008, 130, 710.

(12) The structures of the allylic alkylation products of 2a, 4a and 4g were assigned incorrectly in the literature. For details, see ref 8a and page 18 in the Supporting Information for ref 13b.

(13) For a recent review, see: (a) Zhuo, C.-X.; Zhang, W.; You, S.-L. Angew. Chem., Int. Ed. 2012, 51, 12662. For selected examples from our group, see: (b) Wu, Q.-F.; He, H.; Liu, W.-B.; You, S.-L. J. Am. Chem. Soc. 2010, 132, 11418. (c) Zhuo, C.-X.; Liu, W.-B.; Wu, Q.-F.; You, S.-L. Chem. Sci. 2012, 3, 205. (d) Wu, Q.-F.; Zheng, C.; You, S.-L. Angew. Chem., Int. Ed. 2012, 51, 1680. (e) Zheng, C.; Wu, Q.-F.; You, S.-L. J. Org. Chem. 2013, 78, 4357.

(14) For selected examples of transition-metal-catalyzed allylic substitution reactions with indoles and pyrroles, see: (a) Bandini, M.; Melloni, A.; Umani-Ronchi, A. Org. Lett. 2004, 6, 3199. (b) Kimura, M.; Futamata, M.; Mukai, R.; Tamaru, Y. J. Am. Chem. Soc. 2005, 127, 4592. (c) Trost, B. M.; Dong, G. J. Am. Chem. Soc. 2006, 128, 6054. (d) Kimura, M.; Fukasaka, M.; Tamaru, Y. Heterocycles 2006, 67, 535. (e) Cheung, H. Y.; Yu, W.-Y.; Lam, F. L.; Au-Yeung, T. T.-L.; Zhou, Z.; Chan, T. H.; Chan, A. S. C. Org. Lett. 2007, 9, 4295. (f) Liu, W.-B.; He, H.; Dai, L.-X.; You, S.-L. Org. Lett. 2008, 10, 1815. (g) Kagawa, N.; Malerich, J. P.; Rawal, V. H. Org. Lett. 2008, 10, 2381. (h) Sundararaju, B.; Achard, M.; Demerseman, B.; Toupet, L.; Sharma, G. V. M.; Bruneau, C. Angew. Chem., Int. Ed. 2010, 49, 2782. (i) Trost, B. M.; Osipov, M.; Dong, G. J. Am. Chem. Soc. 2010, 132, 15800. (j) Hoshi, T.; Sasaki, K.; Sato, S.; Ishii, Y.; Suzuki, T.; Hagiwara, H. Org. Lett. 2011, 13, 932. (k) Cao, Z.; Liu, Y.; Liu, Z.; Feng, X.; Zhuang, M.; Du, H. Org. Lett. 2011, 13, 2164. (l) Trost, B.

M.; Osipov, M.; Dong, G. Org. Lett. **2012**, *14*, 2254. (m) Liu, Y.; Cao, Z.; Du, H. J. Org. Chem. **2012**, *77*, 4479. (n) Bandini, M.; Bottoni, A.; Chiarucci, M.; Cera, G.; Miscione, G. P. J. Am. Chem. Soc. **2012**, *134*, 20690. (o) Liu, Y.; Du, H. Org. Lett. **2013**, *15*, 740. (p) Montgomery, T. D.; Zhu, Y.; Kagawa, N.; Rawal, V. H. Org. Lett. **2013**, *15*, 1140.

(15) For reviews, see: (a) Miyabe, H.; Takemoto, Y. Synlett 2005, 1641. (b) Takeuchi, R.; Kezuka, S. Synthesis 2006, 3349. (c) Helmchen, G.; Dahnz, A.; Dübon, P.; Schelwies, M.; Weihofen, R. Chem. Commun. 2007, 675. (d) Helmchen, G. In Iridium Complexes in Organic Synthesis; Oro, L. A., Claver, C., Eds.; Wiley-VCH: Weinheim, Germany, 2009; p 211. (e) Hartwig, J. F.; Stanley, L. M. Acc. Chem. Res. 2010, 43, 1461. (f) Hartwig, J. F.; Pouy, M. J. Top. Organomet. Chem. 2011, 34, 169. (g) Liu, W.-B.; Xia, J.-B.; You, S.-L. Top. Organomet. Chem. 2012, 38, 155. (h) Tosatti, P.; Nelson, A.; Marsden, S. P. Org. Biomol. Chem. 2012, 10, 3147.

(16) For selected recent examples, see: (a) Stanley, L. M.; Bai, C.; Ueda, M.; Hartwig, J. F. J. Am. Chem. Soc. 2010, 132, 8918.
(b) Gärtner, M.; Mader, S.; Seehafer, K.; Helmchen, G. J. Am. Chem. Soc. 2011, 133, 2072. (c) Teichert, J. F.; Fañanás-Mastral, M.; Feringa, B. L. Angew. Chem., Int. Ed. 2011, 50, 688. (d) Gao, N.; Zheng, S.; Yang, W.; Zhao, X. Org. Lett. 2011, 13, 1514. (e) Tosatti, P.; Campbell, A. J.; House, D.; Nelson, A.; Marsden, S. P. J. Org. Chem. 2011, 76, 5495. (f) Chen, W.; Hartwig, J. F. J. Am. Chem. Soc. 2012, 134, 15249. (g) Roggen, M.; Carreira, E. M. Angew. Chem., Int. Ed. 2012, 51, 8652. (h) Schafroth, M. A.; Sarlah, D.; Krautwald, S.; Carreira, E. M. J. Am. Chem. Soc. 2012, 134, 20276. (i) Hamilton, J. Y.; Sarlah, D.; Carreira, E. M. J. Am. Chem. Soc. 2013, 135, 994. (j) Chen, W.; Hartwig, J. F. J. Am. Chem. Soc. 2013, 135, 2068.

(17) (a) Liu, W.-B.; He, H.; Dai, L.-X.; You, S.-L. Synthesis 2009, 2076. (b) Liu, W.-B.; Zheng, C.; Zhuo, C.-X.; Dai, L.-X.; You, S.-L. J. Am. Chem. Soc. 2012, 134, 4812.